





This is a great industry



Congratulations are indeed in place!




From a Strong Cefic



- Largest EU trade federation
- Influential brand, well known
- In focus of the NGO community
- Appreciated by the Commission
- Challenged on political communication
- Operating in a challenged EU





Quo Vadis? No world without

Chemistry will play a role in meeting almost all of the sustainable development goals.

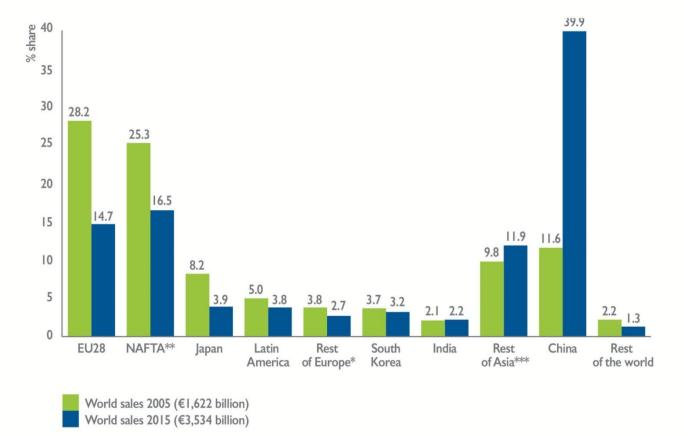




World chemicals output doubles



World chemicals sales by region



Source: Cefic Chemdata International 2016

** North American Free Trade Agreement

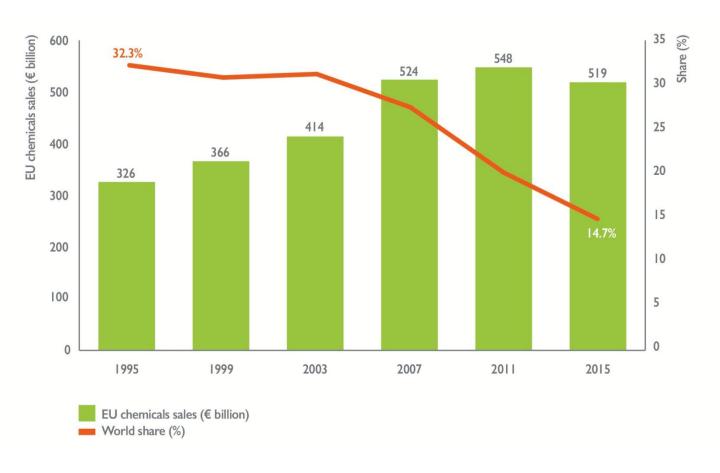
*** Asia excluding China, India, Japan and South Korea

^{*} Rest of Europe covers Switzerland, Norway, Turkey, Russia and Ukraine

And EU chemicals sales increased by nearly 60% in 20 years, but...



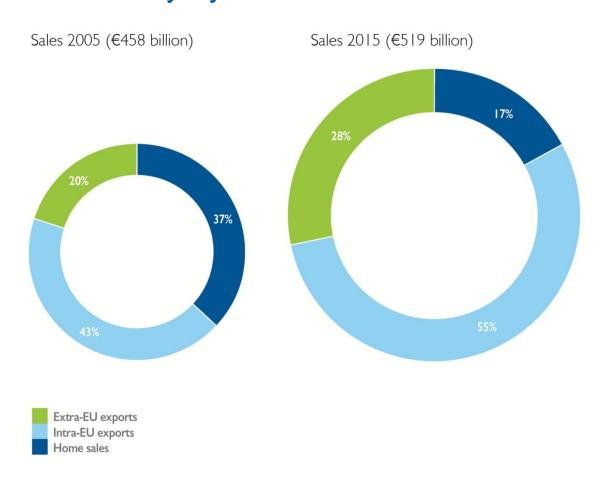
EU share of global chemicals market



More than one quarter of EU chemicals are sold outside the European Union



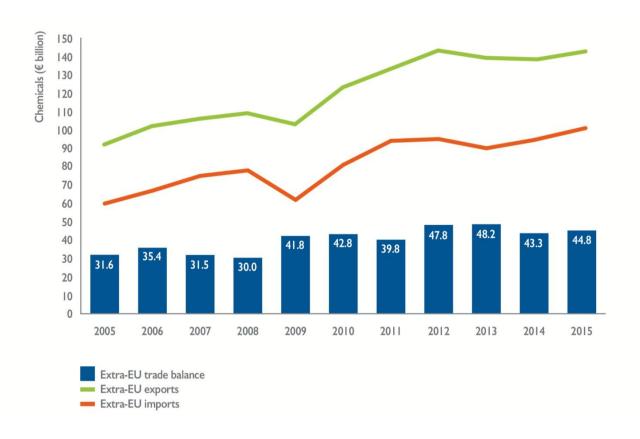
EU chemical industry by sales structure



EU chemicals trade surplus reaches a significant level in 2015



Extra-EU chemicals trade balance



Competitiveness

How to promote a competitive European industrial Policy

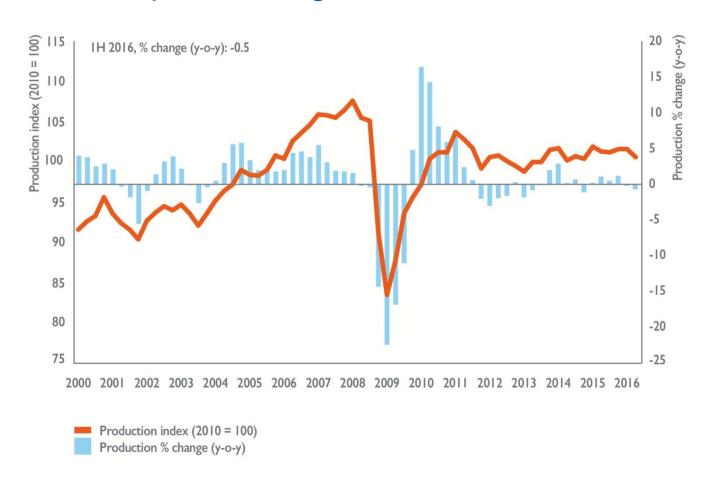




Stagnant growth for EU chemicals sector



EU chemicals production growth



Capacity utilisation has reached its long-term average



Capacity utilisation in the EU chemical industry



Energy costs are still the European industry's Achilles' heel



Average ethylene cash costs in the EU vs North America

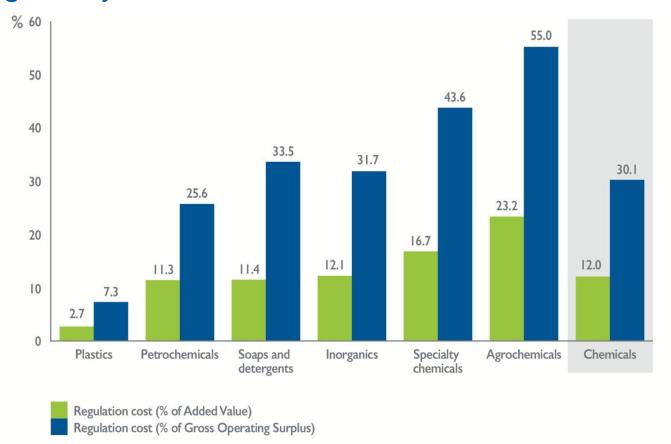


Source: ICIS and Cefic analysis

Regulatory costs are impacting profitability of the EU chemicals sector



EU regulatory cost* for the chemicals sector



Source: EU Commission Report, "Cumulative Cost Assessment, (CCA) for the EU Chemical Industry" (11 July 2016)

* Average cost per year (2004-2014)

We get Better regulation

- Commission Better Regulation Package
- REFIT Platform
- 80% less



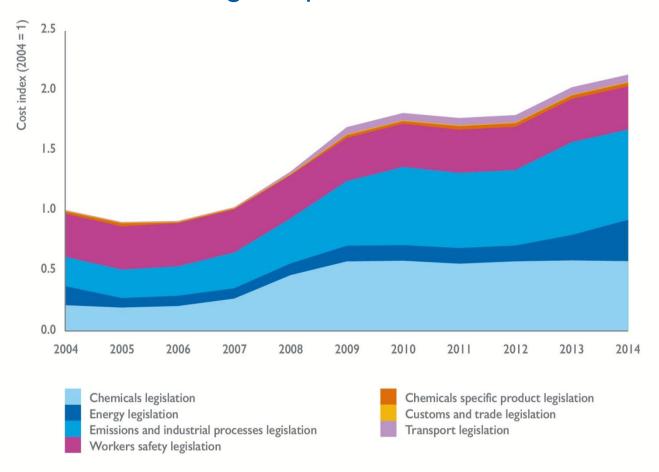
Brussels English for - think before you regulate -







Legislation cost during the period 2004-2014



A Good Start

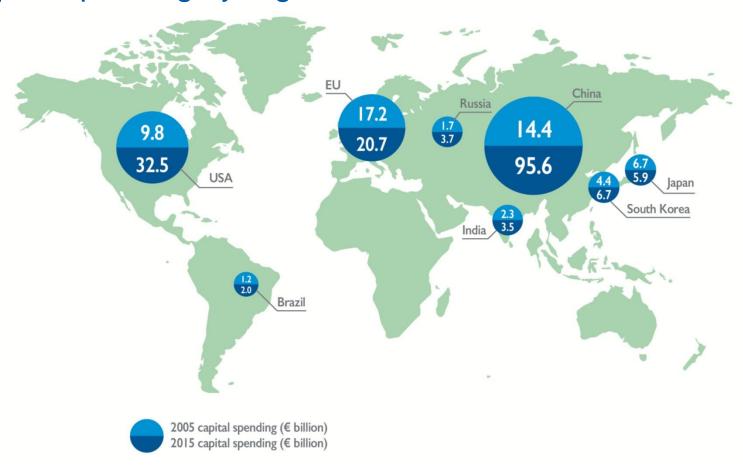
The Commission and the Council have (more and more) started to use the

Innovation Principle

China dominates world chemicals investment, US capital spending surges ahead



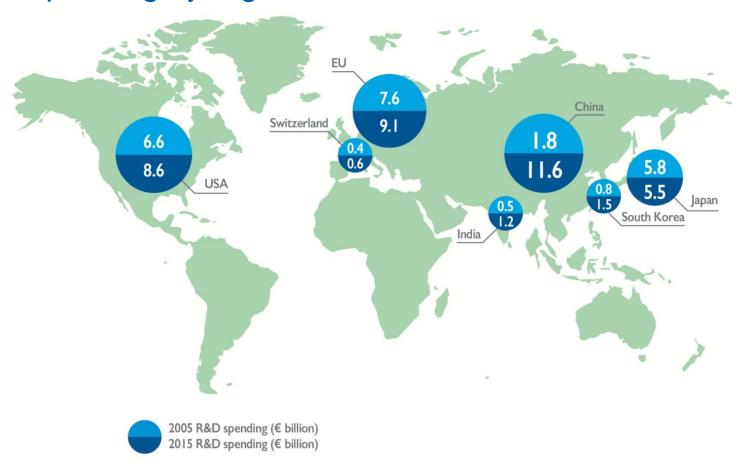
Capital spending by region



China outspends industrial and emerging countries in chemicals R&D



R&D spending by region



12 crucial months

ETS finalization
ED new proposal
Non Toxic environment
REACH review
Waste Directives
Digital agenda



Climate Change

In a new setting









Challenged on Trade

- TTIP
- CETA
- WTO
- Green Goods
- Bio Ethanol





12 crucial months





Brexit impact

National elections

(Germany, France, NL, etc.)

Shifts to the right and to the left

And a year of Commission mandate left for big policy







Quo Vadis? No world without

Chemistry will play a role in meeting almost all of the sustainable development goals.





But we will have to work very hard to keep our industry prospering in Europe



